

Customer			
Description	_ DC FAN		
Part No.		REV	
Delta Model No	PFR0812DHE-F0	<u>0 R</u> EV. <u>00</u>)
Sample Issue N	lo		
Sample Issue D	DateFEB.11_2014	_	
	D ONE COY OF TH SIGNED APPROVAL T.		
APPROVED B	Y:		
DATE	:		

DELTA ELECTRONICS, INC.

TAOYUAN PLANT

252, SHANG YING ROAD, KUEI SAN INDUSTRIAL ZONE TAOYUAN SHIEN, TAIWAN, R.O.C.

TEL:886-(0)3-3591968 FAX:886-(0)3-3591991 DELTA ELECTRONICS, INC.

252, SHANG YING ROAD, KUEI SAN TAOYUAN HSIEN 333, TAIWAN, R. O. C. TEL: 886-(0)3-3591968FAX : 886 - (0)3 - 3591991

SPECIFICATION FOR APPROVAL

Lustomer:		
Description: DC FAN		
Customer P/N:	REV:	
Delta Model NO.: PFR0812DHE-F00		
Sample Rev: 00	Issue NO:	
Sample Issue Date:	Quantity:	

1. SCOPE:

THIS SPECIFICATION DEFINES THE ELECTRICAL AND MECHANICAL CHARACTERISTICS OF THE DC BRUSHLESS AXIAL FLOW FAN. THE FAN MOTOR IS WITH SINGLE PHASE AND FOUR POLES.

2. CHARACTERS:

ITEM	DESCRIPTION	
RATED VOLTAGE	12 VDC	
OPERATION VOLTAGE	7.0 - 13.2 VDC	
INPUT CURRENT	2.10 (2.54 MAX.) A	
INPUT POWER	25.20 (30.48 MAX.) W	
SPEED	11000 ±10% R.P.M.	
MAX. AIR FLOW (AT ZERO STATIC PRESSURE)	3.106 (MIN. 2.795) M /MIN 109.70 (MIN. 98.73) CFM	
MAX.AIR PRESSURE (AT ZERO AIR FLOW)	55.55 (MIN. 45.00) mmH ₂ 0 2.187 (MIN. 1.771) inchH ₂ 0	
ACOUSTICAL NOISE (AVG.)	66.0 (MAX 70.0) dB-A	
INSULATION TYPE	UL: CLASS A	
CURRENT ON LABEL	2.54 A	

(continued)

PART NO:	
DELTA MODEL: PFR0812DHE-F00	
INSULATION STRENGTH	10 MEG OHM MIN. AT 500 VDC (BETWEEN FRAME AND (+) TERMINAL)
DIELECTRIC STRENGTH	5 mA MAX. AT 500 VAC 50/60 Hz ONE MINUTE, (BETWEEN FRAME AND (+) TERMINAL)
EXTERNAL COVER	OPEN TYPE
LIFE EXPECTANCE	70,000 HOURS CONTINOUS OPERATION AT 40 °C WITH 15 ~ 65 %RH.

UL 1007 -F- AWG #24
BLUE WIRE (F00)

NOTES: 1. ALL READINGS ARE MEASURED AFTER STABLY WARMING UP

2. STANDARD AIR PROPERTY IS AIR AT (Td) 25°C TEMPERATURE, (RH) 65% RELATIVE HUMIDITY, AND (Pb) 760 mmHg BAROMETRIC PRESSURE.

CLOCKWISE VIEW

FROM LABEL PLATE SIDE

UL 1007 -F- AWG #22

BLACK WIRE NEGATIVE(-)

RED WIRE POSITIVE(+)

THE FAN WILL SHUT DOWN WHEN THE CURRENT IS ABNORMAL AND WILL RESTART AFTER 10 SECONDS

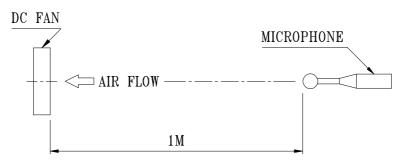
- 3. THE VALUES WRITTEN IN PARENS, (), ARE LIMITED SPEC.
- 4. ACOUSTICAL NOISE MEASURING CONDITION:

ROTATION

LEAD WIRE

OVER CURRENT PROTECTION

THROUGH 10 MINUTES



NOISE IS MEASURED AT RATED VOLTAGE IN FREE AIR IN ANECHOIC CHAMBER WITH B & K SOUND LEVEL METER WITH MICROPHONE AT A DISTANCE OF ONE METER FROM THE FAN INTAKE.

A00

PART NO:	
DELTA MODEL: PFR0812DHE-F00	
3. MECHANICAL:	
3-1. DIMENSIONS	SEE DIMENSIONS DRAWING
3-2. FRAME	PLASTIC UL: 94V-0
3-3. IMPELLER	PLASTIC UL: 94V-0
3-4. BEARING SYSTEM	BALL BEARING
3-5. WEIGHT	260 GRAMS
4. ENVIRONMENTAL:	
4-1. OPERATING TEMPERATURE	— — — 10 TO +70 DEGREE C
4-2. STORAGE TEMPERATURE — — — —	—— — -40 ТО +75 DEGREE C
4-3. OPERATING HUMIDITY —————	5 TO 90 % RH
4-4. STORAGE HUMIDITY	————— 5 TO 95 % RH
5. PROTECTION:	
5-1. LOCKED ROTOR PROTECTION	

5-2. POLARITY PROTECTION

BE CAPABLE OF WITHSTANDING IF REVERSE CONNECTION FOR POSITIVE AND NEGATIVE LEADS.

IMPEDANCE OF MOTOR WINDING PROTECTS MOTOR FROM FIRE IN 96 HOURS OF LOCKED ROTOR CONDITION AT THE RATED VOLTAGE.

6. RE OZONE DEPLETING SUBSTANCES:

6-1. NO CONTAINING PBBs, PBBos, CFCs, PBBEs, PBDPEs AND HCFCs.

7. PRODUCTION LOCATION

7-1. PRODUCTS WILL BE PRODUCED IN CHINA OR THAILAND.

PART NO:

DELTA MODEL: PFR0812DHE-F00

8. BASIC RELIABILITY REQUIREMENT:

8-1. THERMAL LOW TEMPERATURE: -40°C CYCLING HIGH TEMPERATURE: +80°C

SOAK TIME: 30 MINUTES

TRANSITION TIME < 5 MINUTES

DUTY CYCLES: 5

8-2. HUMIDITY **EXPOSURE** TEMPERATURE: +25°C ~ +65°C HUMIDITY: 90-98% RH @ +65°C

FOR 4 HOURS/CYCLE

POWER: NON-OPERATING TEST TIME: 168 HOURS

8-3. VIBRATION

TEMPERATURE: +25°C ORIENTATION: X, Y, Z POWER: NON-OPERATING

VIBRATION LEVEL: OVERALL gRMS=3.2

FREQUENCY(Hz)	PSD(G^2/Hz
10	0.040
20	0.100
40	0.100
800	0.002
1000	0.002

TEST TIME: 2 HOURS ON EACH ORIENTATION

8-4. MECHANICAL TEMPERATURE: +20°C **SHOCK**

ORIENTATION: X, Y, Z

POWER: NON-OPERATING ACCELERATION: 20 G MIN.

PULSE: 11 ms HALF-SINE WAVE NUMBER OF SHOCKS: 5 SHOCKS

FOR EACH DIRECTION

8-5. LIFE

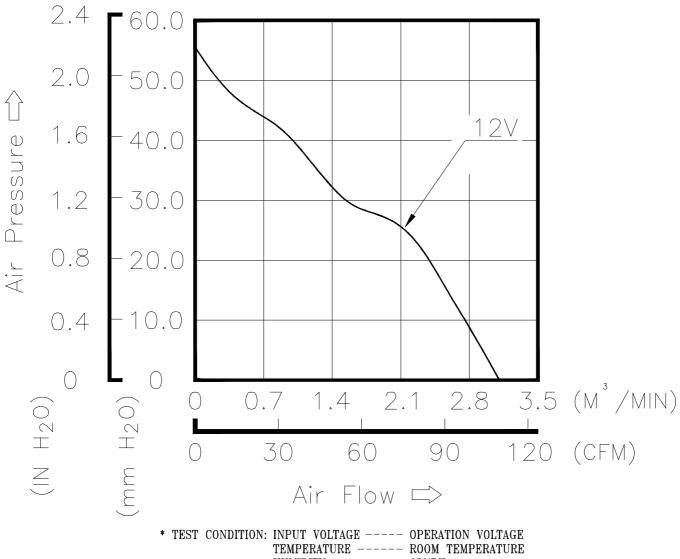
TEMPERATURE: MAX, OPERATING TEMPERATURE

POWER: OPERATING

DURATION: 1000 HOURS MIN.



9. P & Q CURVE:



TEMPERATURE ----- ROOM TEMPERATURE HUMIDITY ----- 65%RH

page: 5

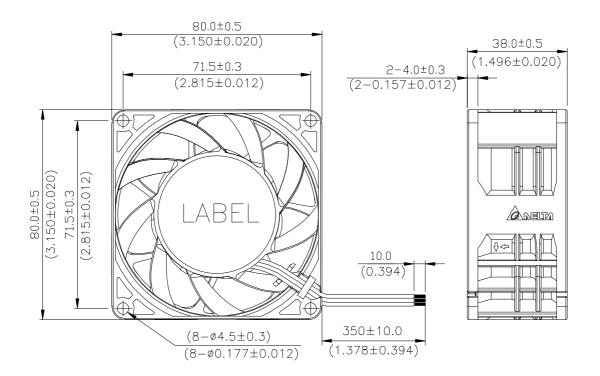
A00

PART NO:
DELTA MODEL: PFR0812DHE-F00

10. DIMENSIONS DRAWING

LABEL:





NOTES:

UNIT: MM(INCH)

- 1. LEAD WIRE: UL 1007 AWG #22
 BLACK WIRE ----(-)
 RED WIRE -----(+)
 LEAD WIRE: UL 1007 AWG #24
 BLUE WIRE -----(F00)
- 2. THIS PRODUCT IS ROHS COMPLIANT

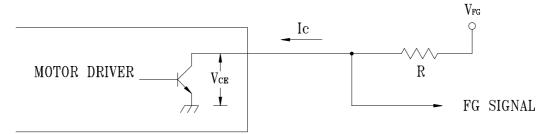
Page: 6

PART NO:

DELTA MODEL: PFR0812DHE-F00

11. FREQUENCY GENERATOR (FG) SIGNAL:

11-1. OUTPUT CIRCUIT - OPEN COLLECTOR MODE:



CAUTION:

THE LEAD WIRE OF FG SIGNAL CAN NOT TOUCH THE LEAD WIRE OF POSITIVE OR NEGATIVE.

11-2. SPECIFICATION:

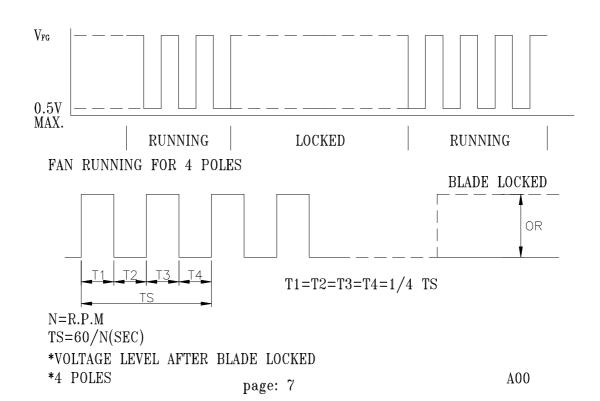
Vce(sat)=0.5V MAX

 $V_{FG}=13.2V$ MAX

 $I_c = 5 \text{mA} \text{ MAX}.$

 $R \ge V_{FG} / I_{C}$

11-3. FREQUENCY GENERATOR WAVEFORM:





Application Notice

- 1. Delta will not guarantee the performance of the products if the application condition falls outside the parameters set forth in the specification.
- 2. A written request should be submitted to Delta prior to approval if deviation from this specification is required.
- 3. Please exercise caution when handling fans. Damage may be caused when pressure is applied to the impeller, if the fans are handled by the lead wires, or if the fan was hard-dropped to the production floor.
- 4. Except as pertains to some special designs, there is no guarantee that the products will be free from any such safety problems or failures as caused by the introduction of powder, droplets of water or encroachment of insect into the hub.
- 5. The above-mentioned conditions are representative of some unique examples and viewed as the first point of reference prior to all other information.
- 6. It is very important to establish the correct polarity before connecting the fan to the power source. Positive (+) and Negative (-). Damage may be caused to the fans if connection is with reverse polarity, if there is no foolproof method to protect against such error specifically mentioned in this spec.
- 7. Delta fans without special protection are not suitable where any corrosive fluids are introduced to their environment.
- 8. Please ensure all fans are stored according to the storage temperature limits specified. Do not store fans in a high humidity environment. We highly recommend performance testing is conducted before shipping, if the fans have been stored over 6 months.
- 9. Not all fans are provided with the Lock Rotor Protection feature. If you impair the rotation of the impeller for the fans that do not have this function, the performance of those fans will lead to failure.
- 10. Please be cautious when mounting the fan. Incorrect mounting of fans may cause excess resonance, vibration and subsequent noise.
- 11. It is important to consider safety when testing the fans. A suitable fan guard should be fitted to the fan to guard against any potential for personal injury.
- 12. Except where specifically stated, all tests are carried out at room (ambient) temperature and relative humidity conditions of 25°C, 65% RH. The test value is only for fan performance itself.
- 13. Be certain to connect an " $4.7\mu F$ or greater" capacitor to the fan externally when the application calls for using multiple fans in parallel, to avoid any unstable power.

Doc. No: FMBG-ES Form 001 Rev. 0001 Date: June 24, 2009