



# **50A SINGLE PHASE BRIDGE RECTIFIER**

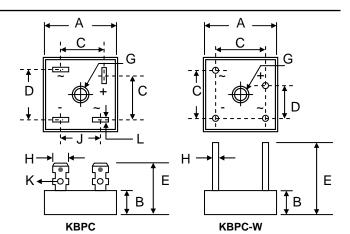


#### **Features**

- Diffused Junction
- Low Reverse Leakage Current
- Low Power Loss, High Efficiency
- Electrically Isolated Metal Case for Maximum Heat Dissipation
- Low Thermal Resistance
- High Surge Current Capability
- Recognized File # E157705

# **Mechanical Data**

- Case: KBPC (Metal Case with Faston Lugs) or KBPC-W (Metal Case with Wire Leads)
- Terminals: Plated Faston Lugs or Wire Leads, Add "W" Suffix to Indicate Wire Leads
- Polarity: As Marked on Case
- Mounting: Through Hole with #10 Screw
- Mounting Torque: 2.0 N.m Max.
- Weight: 30 grams (KBPC); 28 grams (KBPC-W)
- Marking: Type Number
- Lead Free: For RoHS / Lead Free Version,
   Add "-LF" Suffix to Part Number, See Page 4



	КВ	PC	KBPC-W		
Dim	Min	Max	Min	Max	
Α	27.94	28.96	27.94	28.96	
В	10.77	11.23	10.77	11.23	
C	15.30	17.60	17.10	19.10	
D	17.10	19.10	10.40	12.40	
E	21.50	_	30.50	_	
G	Hole for #10 screw, 5.08Ø Nominal				
Н	6.35 Typical		0.97Ø	1.07Ø	
J	13.20	15.20			
K	2.5Ø Typical				
L	0.71	0.91			
All Dimension in mm					

# Maximum Ratings and Electrical Characteristics @TA=25°C unless otherwise specified

Single Phase, half wave, 60Hz, resistive or inductive load. For capacitive load, derate current by 20%.

Characteristic	Symbol	KBPC50							Unit	
Characteristic	Syllibol	00	01	02	04	06	08	10	12	Ollit
Peak Repetitive Reverse Voltage Working Peak Reverse Voltage DC Blocking Voltage	VRRM VRWM VR	50	100	200	400	600	800	1000	1200	V
RMS Reverse Voltage	VR(RMS)	35	70	140	280	420	560	700	840	٧
Average Rectified Output Current @T <sub>C</sub> = 55°C	lo	50							Α	
Non-Repetitive Peak Forward Surge Current 8.3ms Single Half Sine-Wave Superimposed on Rated Load (JEDEC Method)	İFSM	500							А	
Forward Voltage per leg @I <sub>F</sub> = 25A	VFM	1.1				V				
Peak Reverse Current $@T_C = 25^{\circ}C$ At Rated DC Blocking Voltage $@T_C = 125^{\circ}C$	IRM	10 500				μΑ				
I <sup>2</sup> t Rating for Fusing (t < 8.3ms)	l <sup>2</sup> t	800							A <sup>2</sup> s	
Typical Junction Capacitance (Note 1)	CJ	300						pF		
Typical Thermal Resistance (Note 2)	R JC	1.2						°C/W		
RMS Isolation Voltage, t = 1min	Viso	2500						V		
Operating and Storage Temperature Range	Тл, Тѕтс	-55 to +150						°C		

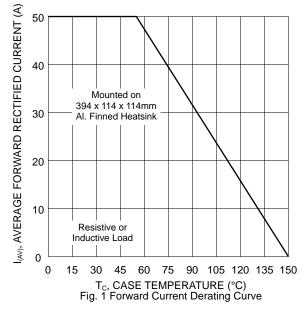
Note: 1. Measured at 1.0 MHz and applied reverse voltage of 4.0V D.C.

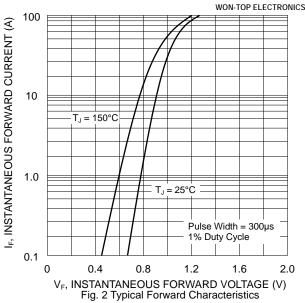
2. Thermal resistance junction to case, mounted on 394 x 114 x 114mm Al. heatsink.

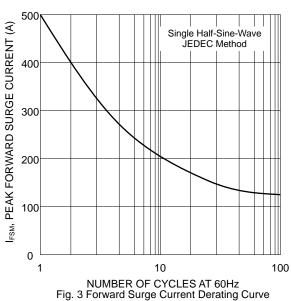
© Won-Top Electronics Co., Ltd. Revision: September, 2012

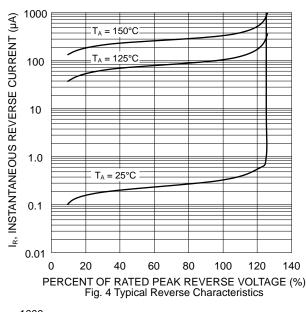
# **KBPC50 SERIES**

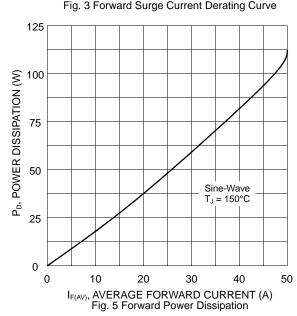


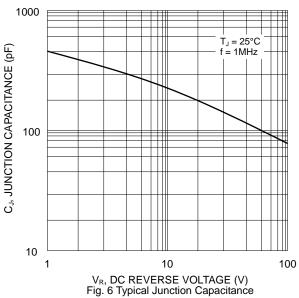














# **MARKING INFORMATION**

# **KBPC**

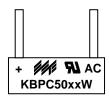


KBPC50xx = Device Number

xx = 00, 01, 02, 04, 06, 08, 10 or 12

Polarity = As Marked on Body

#### **KBPC-W**



KBPC50xxW = Device Number

xx = 00, 01, 02, 04, 06, 08, 10 or 12

Polarity = As Marked on Body

#### **PACKAGING INFORMATION**

#### BULK

Case Style	Inner Box Size L x W x H (mm)	Quantity (PCS)	Carton Size L x W x H (mm)	Quantity (PCS)	Approx. Gross Weight (KG)
КВРС	195 x 195 x 40	50	405 x 205 x 240	500	17.0
KBPC-W	195 x 195 x 40	50	405 x 205 x 240	500	16.0

Note: 1. Paper box, white or brown color.



#### **ORDERING INFORMATION**

Product No.	Package Type	Shipping Quantity		
KBPC50xx	Square Bridge	50 Units/Box		
KBPC50xxW	Square Bridge	50 Units/Box		

- Shipping quantity given is for minimum packing quantity only. For minimum order quantity, please consult the Sales Department.
- order quantity, please consult the Sales Department.

  To order RoHS / Lead Free version (with Lead Free finish), add "-LF" suffix to part number above. For example, KBPC5000-LF.

WON-TOP ELECTRONICS and are registered trademarks of Won-Top Electronics Co., Ltd (WTE). WTE has checked all information carefully and believes it to be correct and accurate. However, WTE cannot assume any responsibility for inaccuracies. Furthermore, this information does not give the purchaser of semiconductor devices any license under patent rights to manufacturer. WTE reserves the right to change any or all information herein without further notice.

**WARNING**: DO NOT USE IN LIFE SUPPORT EQUIPMENT. WTE power semiconductor products are not authorized for use as critical components in life support devices or systems without the express written approval.

Won-Top Electronics Co., Ltd. No. 44 Yu Kang North 3rd Road,

Chine Chen Dist., Kaohsiung 806, Taiwan **Phone:** 886-7-822-5408 or 886-7-822-5410

Fax: 886-7-822-5417 Email: sales@wontop.com Internet: http://www.wontop.com

We power your everyday.